

## KPG1-1608VGC-TT-5MAV 1.6 x 0.8 x 0.2 mm (0603) SMD Chip LED Lamp



2

## DESCRIPTIONS

- The Green source color devices are made with InGaN on SiC substrate Light Emitting Diode
- · Electrostatic discharge and power surge could damage the LEDs
- . It is recommended to use a wrist band or anti-electrostatic glove when handling the LEDs
- · All devices, equipments and machineries must be electrically grounded

#### **FEATURES**

- 1.6 mm x 0.8 mm SMD LED, 0.2 mm thickness
- Low power consumption
- Wide viewing angle
- Compatible with automatic placement equipment
- · Ideal for backlight and indicator
- Package: 4000 pcs / reel
- Moisture sensitivity level: 3
- RoHS compliant

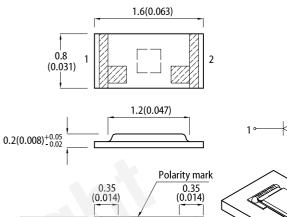
## **APPLICATIONS**

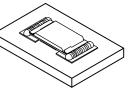
- Backlight
- · Status indicator
- Home and smart appliances
- · Wearable and portable devices
- · Healthcare applications

### **ATTENTION**

Observe precautions for handling electrostatic discharge sensitive devices







#### **RECOMMENDED SOLDERING PATTERN**

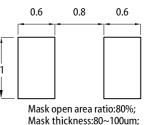
0.6

PACKAGE DIMENSIONS

(units : mm; tolerance : ± 0.1)

0.8

(0.031)





1. All dimensions are in millimeters (inches).

Tolerance is ±0.1(0.004") unless otherwise noted.
The specifications, characteristics and technical data described in the datasheet are subject to

change without prior notice. 4. The device has a single mounting surface. The device must be mounted according to the specifications.

## **SELECTION GUIDE**

| Part Number          | Emitting Color | Lens Type   | lv (mcd) @ 5mA <sup>[2]</sup> |      | Viewing Angle <sup>[1]</sup> |  |
|----------------------|----------------|-------------|-------------------------------|------|------------------------------|--|
| r art Number         | (Material)     | Lens Type   | Min.                          | Тур. | 201/2                        |  |
| KPG1-1608VGC-TT-5MAV | Green (InGaN)  | Water Clear | 30                            | 70   | 120°                         |  |

Notes

1. 01/2 is the angle from optical centerline where the luminous intensity is 1/2 of the optical peak value.
2. Luminous intensity / luminous flux: +/-15%.
3. Luminous intensity value is traceable to CIE127-2007 standards.

#### 深圳市大靖科技有限公司 www.sz-djkj.com 专营:Kingbright(今台)全系列LED灯珠 Page 1/4 原装正品,国内库存,当天发货,技术支持 电话:0755-23611637/23611737 传真:0755-23611837

€ 2017 Kingbright. All Rights Reserved. Spec No: DSAO4098 / 1203015084 Rev No: V.4B Date: 10/24/2017

# **Kingbright**

#### ELECTRICAL / OPTICAL CHARACTERISTICS at T<sub>A</sub>=25°C

| Parameter  | Symbol                                | Emitting Color | Value |      | 11-14 |
|--|---------------------------------------|----------------|-------|------|-------|
| Parameter  |                                       | Emitting Color | Тур.  | Max. | Unit  |
| Wavelength at Peak Emission $I_F$ = 5mA  | $\lambda_{peak}$                      | Green          | 518   | -    | nm    |
| Dominant Wavelength I <sub>F</sub> = 5mA   | $\lambda_{\text{dom}}$ <sup>[1]</sup> | Green          | 527   | -    | nm    |
| Spectral Bandwidth at 50% $\Phi$ REL MAX I <sub>F</sub> = 5mA                              | Δλ                                    | Green          | 35    | -    | nm    |
| Capacitance  | С                                     | Green          | 100   | -    | pF    |
| Forward Voltage I <sub>F</sub> = 5mA   | V <sub>F</sub> <sup>[2]</sup>         | Green          | 3.0   | 3.2  | V     |
| Reverse Current (V <sub>R</sub> = 5V)  | I <sub>R</sub>                        | Green          | -     | 50   | uA    |
| Temperature Coefficient of $\lambda_{\text{peak}}$ $I_F$ = 5mA, -10°C $\leq$ T $\leq$ 85°C | TC <sub>λpeak</sub>                   | Green          | 0.05  | -    | nm/°C |
| Temperature Coefficient of $\lambda_{dom}$ I_F = 5mA, -10°C $\leq$ T $\leq$ 85°C           | TC <sub>λdom</sub>                    | Green          | 0.03  | -    | nm/°C |
| Temperature Coefficient of $~V_F$ $I_F$ = 5mA, -10°C $\leq$ T $\leq$ 85°C                  | TCv                                   | Green          | -3.0  | -    | mV/°C |

Notes:

The dominant wavelength (λd) above is the setup value of the sorting machine. (Tolerance λd : ±1nm.)
Forward voltage: ±0.1V.
Wavelength value is traceable to CIE127-2007 standards.
Excess driving current and / or operating temperature higher than recommended conditions may result in severe light degradation or premature failure.

## ABSOLUTE MAXIMUM RATINGS at T<sub>A</sub>=25°C

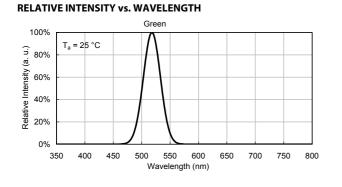
| Parameter                                    | Symbol                            | Value      | Unit |
|--|-----------------------------------|------------|------|
| Power Dissipation                            | P <sub>D</sub>                    | 34         | mW   |
| Reverse Voltage                              | V <sub>R</sub>                    | 5          | V    |
| Junction Temperature                         | Tj                                | 125        | °C   |
| Operating Temperature                        | T <sub>op</sub>                   | -40 to +85 | °C   |
| Storage Temperature                          | T <sub>stg</sub>                  | -40 to +85 | °C   |
| DC Forward Current                           | I <sub>F</sub>                    | 10         | mA   |
| Peak Forward Current                         | I <sub>FM</sub> <sup>[1]</sup>    | 50         | mA   |
| Electrostatic Discharge Threshold (HBM)      | -                                 | 1000       | V    |
| Thermal Resistance (Junction / Ambient)      | R <sub>th JA</sub> <sup>[2]</sup> | 610        | °C/W |
| Thermal Resistance (Junction / Solder point) | R <sub>th JS</sub> <sup>[2]</sup> | 510        | °C/W |

Notes

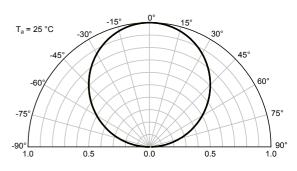
Notes: 1. 1/10 Duty Cycle, 0.1ms Pulse Width. 2. R<sub>th JA</sub>, R<sub>th JS</sub> Results from mounting on PC board FR4 (pad size ≥ 16 mm<sup>2</sup> per pad). 3. Relative humidity levels maintained between 40% and 60% in production area are recommended to avoid the build-up of static electricity – Ref JEDEC/JESD625-A and JEDEC/J-STD-033.

# **Kingbright**

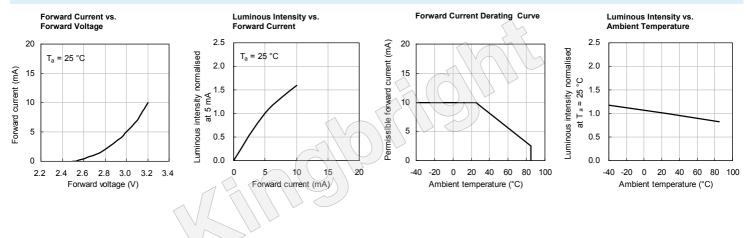
#### **TECHNICAL DATA**



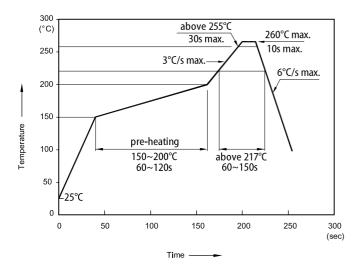
#### SPATIAL DISTRIBUTION



GREEN



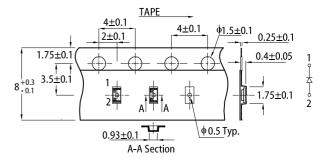
#### **REFLOW SOLDERING PROFILE for LEAD-FREE SMD PROCESS**



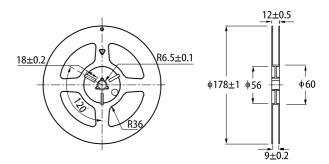
Notes:

- Notes: 1. Don't cause stress to the LEDs while it is exposed to high temperature. 2. The maximum number of reflow soldering passes is 2 times. 3. Reflow soldering is recommended. Other soldering methods are not recommended as they might cause damage to the product.

TAPE SPECIFICATIONS (units : mm)

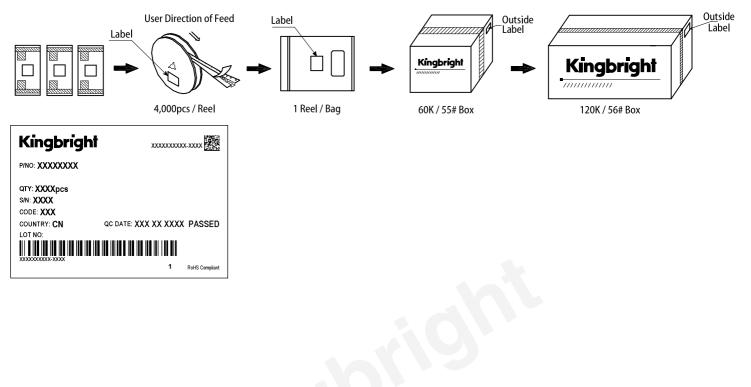


REEL DIMENSION (units : mm)





#### **PACKING & LABEL SPECIFICATIONS**



#### **PRECAUTIONARY NOTES**

- The information included in this document reflects representative usage scenarios and is intended for technical reference only. The part number, type, and specifications mentioned in this document are subject to future change and improvement without notice. Before production usage customer should refer to the latest datasheet for the updated specifications.
- When using the products referenced in this document, please make sure the product is being operated within the environmental and electrical limits specified in the datasheet. If customer usage exceeds the specified limits, Kingbright will not be responsible for any subsequent issues. 3.
- The information in this document applies to typical usage in consumer electronics applications. If customer's application has special reliability requirements or have life-threatening liabilities, such as automotive or medical usage, please consult with Kingbright representative for further assistance. The contents and information of this document may not be reproduced or re-transmitted without permission by Kingbright. 4.
- 5
- 6. All design applications should refer to Kingbright application notes available at http://www.h ht com