

KPHB-1608OBDCGKC-GX

1.6 x 0.8 x 0.5 mm Bi-Color Surface Mount LED

DESCRIPTIONS

- The Blue source color devices are made with InGaN Light Emitting Diode
- The Green source color devices are made with AlGaInP on GaAs substrate Light Emitting Diode
- Electrostatic discharge and power surge could damage the LEDs
- · It is recommended to use a wrist band or anti-electrostatic glove when handling the LEDs
- · All devices, equipments and machineries must be electrically grounded

FEATURES

- 1.6 x 0.8 mm SMD LED, 0.5 mm thickness
- · Compatible with reflow soldering
- · Available in various color combination
- Package: 2000 pcs / reel
- Moisture sensitivity level: 3
- Tinned pads for improved solderability
- RoHS compliant

APPLICATIONS

- Backlight
- · Status indicator
- Home and smart appliances
- · Wearable and portable devices
- · Healthcare applications

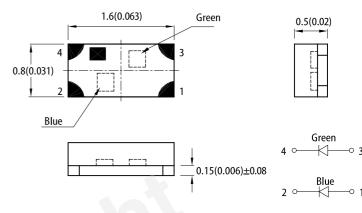
ATTENTION


Observe precautions for handling electrostatic discharge sensitive devices

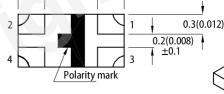


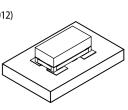


PACKAGE DIMENSIONS



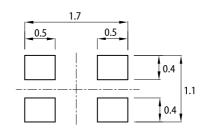






RECOMMENDED SOLDERING PATTERN

(units : mm; tolerance : ± 0.1)



1. All dimensions are in millimeters (inches)

Tolerance is ±0.15(0.006") unless otherwise noted.
The specifications, characteristics and technical data described in the datasheet are subject to

change without prior notice. 4. The device has a single mounting surface. The device must be mounted according to the specifications.

SELECTION GUIDE

Part Number	Emitting Color (Material)	Lens Type	lv (mcd) @ 20mA ^[2]		Viewing Angle [1]	
			Min.	Тур.	201/2	
KPHB-1608QBDCGKC-GX	Blue (InGaN)	Water Clear	40	70	130°	
	Green (AlGaInP)		20	50	130	

Notes

Holes.
Holes.
Holes.
Holes.
Holes.
Holes.
Homous intensity / luminous flux: +/-15%.
Luminous intensity value is traceable to CIE127-2007 standards.

深圳市大靖科技有限公司 www.sz-djkj.com 专营:Kingbright(今台)全系列LED灯珠 Page 1/4 原装正品,国内库存,当天发货,技术支持 电话:0755-23611637/23611737 传真:0755-23611837

€ 2018 Kingbright. All Rights Reserved. Spec No: DSAM7733 / 1203011319 Rev No: V.4B Date: 03/22/2018

Kingbright

ELECTRICAL / OPTICAL CHARACTERISTICS at T_A=25°C

Parameter	Symbol	Emitting Color	Value		11
Parameter			Тур.	Max.	Unit
Wavelength at Peak Emission I_F = 20mA	λ_{peak}	Blue Green	460 574	-	nm
Dominant Wavelength $I_F = 20 \text{mA}$	λ_{dom} ^[1]	Blue Green	465 570	-	nm
Spectral Bandwidth at 50% Φ REL MAX I _F = 20mA	Δλ	Blue Green	25 20	-	nm
Capacitance	С	Blue Green	100 15	-	pF
Forward Voltage I _F = 20mA	V _F ^[2]	Blue Green	3.3 2.1	4.0 2.5	V
Reverse Current (V _R = 5V)	I _R	Blue Green	-	50 10	uA

Notes:

The dominant wavelength (λd) above is the setup value of the sorting machine. (Tolerance λd : ±1nm.)
Forward voltage: ±0.1V.
Wavelength value is traceable to CIE127-2007 standards.
Excess driving current and / or operating temperature higher than recommended conditions may result in severe light degradation or premature failure.

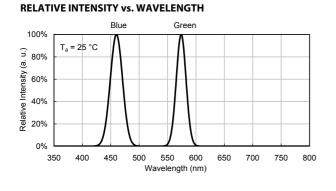
ABSOLUTE MAXIMUM RATINGS at T_A=25°C

Parameter	Symbol	Va	11	
Parameter		Blue	Green	Unit
Power Dissipation	P _D	120	75	mW
Reverse Voltage	V _R	5	5	V
Junction Temperature	Tj	115	115	°C
Operating Temperature	T _{op}	-40 to	°C	
Storage Temperature	T _{stg}	-40 to	°C	
DC Forward Current	I _F	30	30	mA
Peak Forward Current	I _{FM} ^[1]	150	150	mA
Electrostatic Discharge Threshold (HBM)	-	250	3000	V

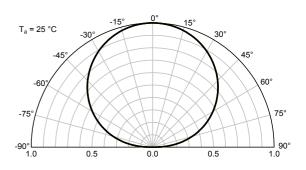
Notes: 1. 1/10 Duty Cycle, 0.1ms Pulse Width. 2. Relative humidity levels maintained between 40% and 60% in production area are recommended to avoid the build-up of static electricity – Ref JEDEC/JESD625-A and JEDEC/J-STD-033.

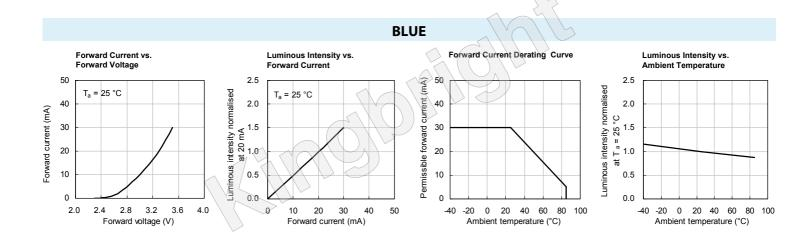
Kingbright

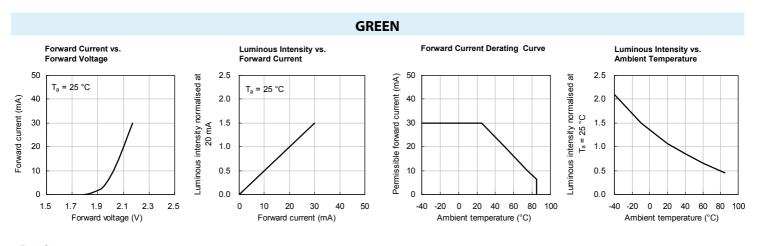
TECHNICAL DATA



SPATIAL DISTRIBUTION







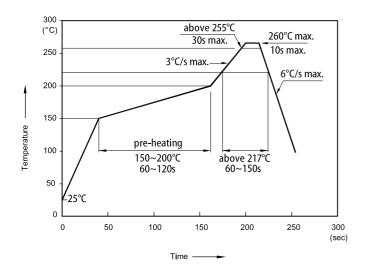
Kingbright

KPHB-1608OBDCGKC-GX

2

TECHNICAL DATA

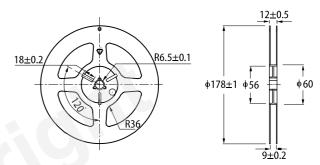
REFLOW SOLDERING PROFILE for LEAD-FREE SMD PROCESS



TAPE 0.75 ± 0.1 4±0.1 4±0.1 2±0.1 \$1.5±0.1 0.254±0.1 1.75±0.1 8^{+0.3} 3.5±0.1 0.1 6 1.75±0.1 13 ф0<u>.5 Тур</u> Υ⁻ 0.9±0.1 - -A-A Section

REEL DIMENSION (units : mm)

TAPE SPECIFICATIONS (units : mm)

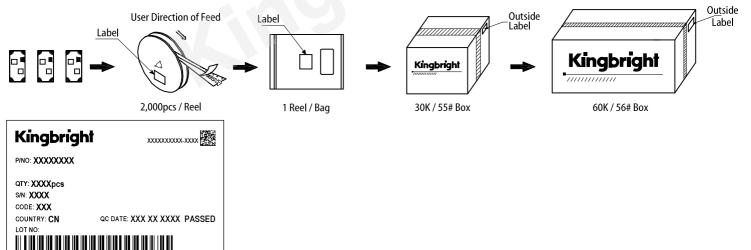


Notes

1. Don't cause stress to the LEDs while it is exposed to high temperature

 The maximum number of reflow soldering passes is 2 times.
Reflow soldering is recommended. Other soldering methods cause damage to the product. ommended as they might

PACKING & LABEL SPECIFICATIONS



PRECAUTIONARY NOTES

- The information included in this document reflects representative usage scenarios and is intended for technical reference only
- The part number, type, and specifications mentioned in this document are subject to future change and improvement without notice. Before production usage customer should refer to 2 the latest datasheet for the updated specifications.
- 3. When using the products referenced in this document, please make sure the product is being operated within the environmental and electrical limits specified in the datasheet. If customer usage exceeds the specified limits, Kingbright will not be responsible for any subsequent issues. The information in this document applies to typical usage in consumer electronics applications. If customer's application has special reliability requirements or have life-threatening
- 4. liabilities, such as automotive or medical usage, please consult with Kingbright representative for further assistance.
- 5 The contents and information of this document may not be reproduced or re-transmitted without permission by Kingbright. 6. All design applications should refer to Kingbright application notes available at http://www.King aht.com/a

RoHS Com