

3.0mmx1.5mm SMD CHIP LED LAMP

Part Number: KPL-3015SGC

Super Bright Green

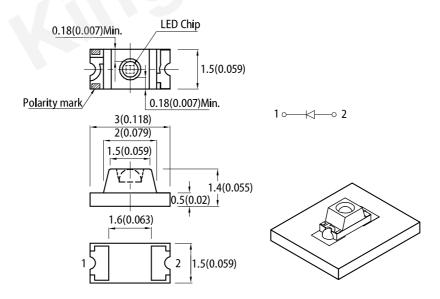
Features

- 3.0mmx1.5mm SMD LED, 1.4mm thickness.
- Low power consumption.
- Ideal for backlight and indicator.
- Package: 2000pcs / reel.
- Moisture sensitivity level : level 3.
- RoHS compliant.

Description

The Super Bright Green source color devices are made with Gallium Phosphide Green Light Emitting Diode.

Package Dimensions



SPEC NO: DSAA4090

APPROVED: Wynec

- 1. All dimensions are in millimeters (inches).
- 2. Tolerance is $\pm 0.2(0.008")$ unless otherwise noted.
- The specifications, characteristics and technical data described in the datasheet are subject to change without prior notice.
 The device has a single mounting surface. The device must be mounted according to the specifications.

REV NO: V.19B

CHECKED: Allen Liu

DATE: JUL/26/2017 djkj.com PAGE: 1 OF 5

原装正品,国内库存,当天发货,技术支持 电话: 0755-23611637/23611737 传真: 0755-23611837

Selection Guide

Part No.	Emitting Color (Material)	Lens Type	lv (mcd) [2] @ 20mA		Viewing Angle [1]
		, , , , , , , , , , , , , , , , , , ,	Min.	Тур.	201/2
KPL-3015SGC	Super Bright Green (GaP)	Water Clear	8	18	100°

Notes:

- 1. θ1/2 is the angle from optical centerline where the luminous intensity is 1/2 of the optical peak value.
- 2. Luminous intensity / luminous Flux: +/-15%.
- 3. Luminous intensity value is traceable to CIE127-2007 standards.

Electrical / Optical Characteristics at TA=25°C

Symbol	Parameter	Emitting Color	Тур.	Max.	Units	Test Conditions
λpeak	Peak Wavelength	Super Bright Green	565		nm	IF=20mA
λD [1]	Dominant Wavelength	Super Bright Green	568		nm	IF=20mA
Δλ1/2	Spectral Line Half-width	Super Bright Green	30		nm	IF=20mA
С	Capacitance	Super Bright Green	15		pF	VF=0V;f=1MHz
VF [2]	Forward Voltage	Super Bright Green	2.2	2.5	V	IF=20mA
lr	Reverse Current	Super Bright Green		10	uA	V _R =5V

Notes:

- 1. Wavelength: +/-1nm.
- 2. Forward Voltage: +/-0.1V.
- 3. Wavelength value is traceable to CIE127-2007 standards.
- Excess driving current and / or operating temperature higher than recommended conditions may result in severe light degradation or premature failure.

Absolute Maximum Ratings at TA=25°C

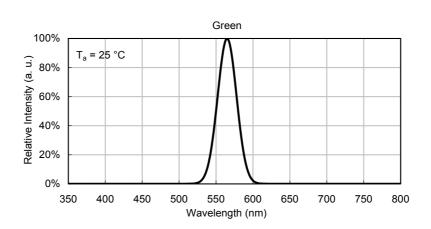
Parameter	Values		
Power dissipation	62.5	mW	
DC Forward Current	25	mA	
Peak Forward Current [1]	140	mA	
Reverse Voltage	5	V	
Operating Temperature	-40°C To +85°C		
Storage Temperature	-40°C To +85°C		

Notes:

- 1. 1/10 Duty Cycle, 0.1ms Pulse Width.
- Relative humidity levels maintained between 40% and 60% in production area are recommended to avoid the build-up of static electricity Ref JEDEC/JESD625-A and JEDEC/J-STD-033.

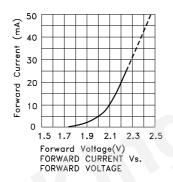
 SPEC NO: DSAA4090
 REV NO: V.19B
 DATE: JUL/26/2017
 PAGE: 2 OF 5

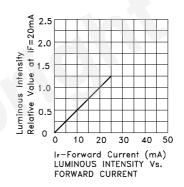
 APPROVED: Wynec
 CHECKED: Allen Liu
 DRAWN: L.T.Zhang
 ERP: 1203001615

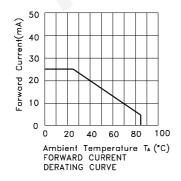


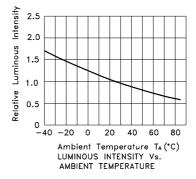
Super Bright Green

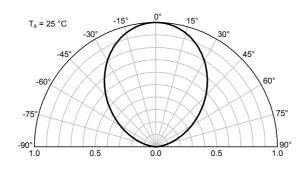
KPL-3015SGC





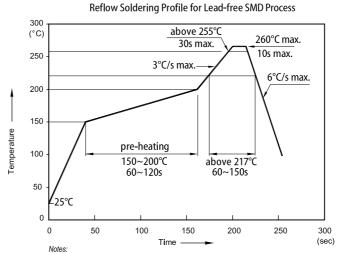






SPEC NO: DSAA4090 APPROVED: Wynec REV NO: V.19B CHECKED: Allen Liu DATE: JUL/26/2017 DRAWN: L.T.Zhang PAGE: 3 OF 5 ERP: 1203001615

KPL-3015SGC

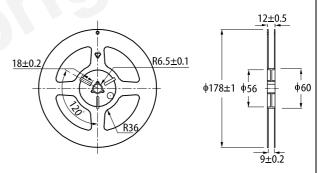


- 1. Don't cause stress to the LEDs while it is exposed to high temperature.
- The maximum number of reflow soldering passes is 2 times.
 Reflow soldering is recommended. Other soldering methods are not recommended as they might cause damage to the product.

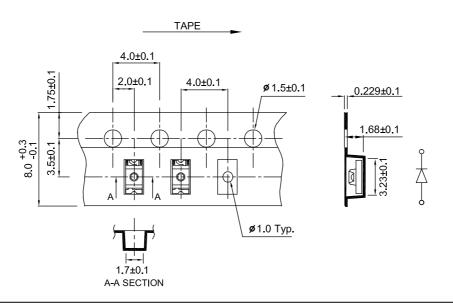
Recommended Soldering Pattern (Units : mm; Tolerance: ± 0.1)

4.4 1.6 1.6

Reel Dimension



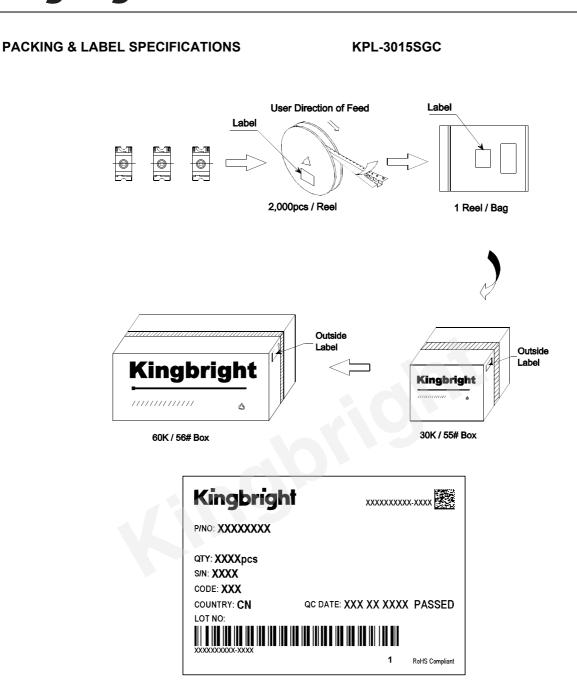
Tape Dimensions (Units: mm)



SPEC NO: DSAA4090 **APPROVED: Wynec**

REV NO: V.19B CHECKED: Allen Liu

DATE: JUL/26/2017 DRAWN: L.T.Zhang PAGE: 4 OF 5 ERP: 1203001615



Terms and conditions for the usage of this document

- 1. The information included in this document reflects representative usage scenarios and is intended for technical reference only.
- 2. The part number, type, and specifications mentioned in this document are subject to future change and improvement without notice. Before production usage customer should refer to the latest datasheet for the updated specifications.
- 3. When using the products referenced in this document, please make sure the product is being operated within the environmental and electrical limits specified in the datasheet. If customer usage exceeds the specified limits, Kingbright will not be responsible for any subsequent issues.
- 4. The information in this document applies to typical usage in consumer electronics applications. If customer's application has special reliability requirements or have life-threatening liabilities, such as automotive or medical usage, please consult with Kingbright representative for further assistance.
- 5. The contents and information of this document may not be reproduced or re-transmitted without permission by Kingbright.
- 6. All design applications should refer to Kingbright application notes available at http://www.kingbright.com/application notes

 SPEC NO: DSAA4090
 REV NO: V.19B
 DATE: JUL/26/2017
 PAGE: 5 OF 5

 APPROVED: Wynec
 CHECKED: Allen Liu
 DRAWN: L.T.Zhang
 ERP: 1203001615