

#### 1.0X0.5X0.2mm (0402)SMD CHIP LED LAMP

Part Number: KPG-1005SEC-TT

Super Bright Orange

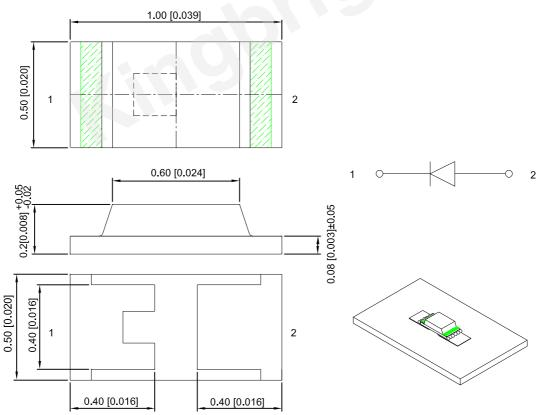
#### **Features**

- 1.0mmX0.5mm SMD LED, 0.2mm thickness.
- Low power consumption.
- Wide viewing angle.
- Compatible with automatic placement equipment.
- Ideal for backlight and indicator.
- Package: 4000pcs / reel.
- Moisture sensitivity level : level 3.
- RoHS compliant.

#### **Description**

The Super Bright Orange source color devices are made with AlGaInP on GaAs substrate Light Emitting Diode.

### **Package Dimensions**



SPEC NO: DSAM9729

**APPROVED: Wynec** 

- 1. All dimensions are in millimeters (inches).
- 2. Tolerance is ±0.1(0.004") unless otherwise noted.
- The specifications, characteristics and technical data described in the datasheet are subject to change without prior notice.
   The device has a single mounting surface. The device must be mounted according to the specifications.

**REV NO: V.5A** 

**CHECKED: Allen Liu** 

DATE: MAY/18/2016 | k | . com DRAWN: 与营hangingbright (今台) 堅系列亞列列環

原装正品,国内库存,当天发货,技术支持

电话: 0755-23611637/23611737 传真: 0755-23611837

PAGE: 1 OF 5

## Kingbright

#### **Selection Guide**

Part No.	Emitting Color (Material)	Lens Type	lv (mcd) [2] @ 20mA		Viewing Angle [1]
			Min.	Тур.	201/2
KDC 1005SEC TT	Super Bright Orange (AlGalnP)	Water Clear	55	153	- 120°
KPG-1005SEC-TT		Water Clear	*40	*90	

#### Notes:

- $1. \theta 1/2$  is the angle from optical centerline where the luminous intensity is 1/2 of the optical peak value.
- Luminous intensity/ luminous Flux: +/-15%.
   Luminous intensity value is traceable to CIE127-2007 standards.

### Electrical / Optical Characteristics at TA=25°C

Symbol	Parameter	Emitting Color	Тур.	Max.	Units	Test Conditions
λpeak	Peak Wavelength	Super Bright Orange	611		nm	IF=20mA
λD [1]	Dominant Wavelength	Super Bright Orange	605		nm	IF=20mA
Δλ1/2	Spectral Line Half-width	Super Bright Orange	17		nm	IF=20mA
VF [2]	Forward Voltage	Super Bright Orange	2.05	2.4	V	IF=20mA
lR	Reverse Current	Super Bright Orange		10	uA	VR=5V

- 1.Wavelength: +/-1nm.
- 2.Forward Voltage: +/-0.1V.
- 3. Wavelength value is traceable to CIE127-2007 standards.

  4. Excess driving current and/or operating temperature higher than recommended conditions may result in severe light degradation or premature failure.

#### Absolute Maximum Ratings at TA=25°C

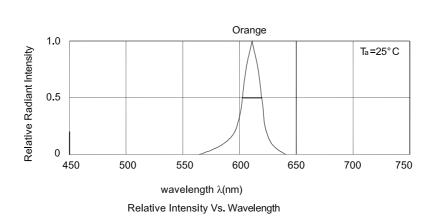
Parameter	Values	Units		
Power dissipation	ower dissipation 60			
DC Forward Current	25	mA		
Peak Forward Current [1]	120	mA		
Reverse Voltage	5	V		
Operating Temperature	-40°C To +85°C			
Storage Temperature	-40°C To +85°C			

#### Notes:

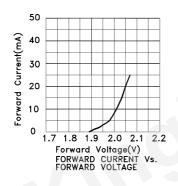
- 1. 1/10 Duty Cycle, 0.1ms Pulse Width.
  2. Relative humidity levels maintained between 40% and 60% in production area are recommended to avoid the build-up of static electricity Ref JEDEC/JESD625-A and JEDEC/J-STD-033.

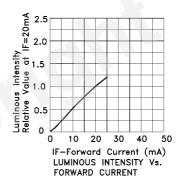
DATE: MAY/18/2016 SPEC NO: DSAM9729 **REV NO: V.5A** PAGE: 2 OF 5 **APPROVED: Wynec CHECKED: Allen Liu** DRAWN: L.T.Zhang ERP: 1203013779

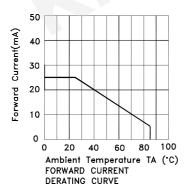
# Kingbright

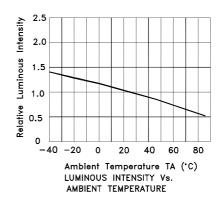


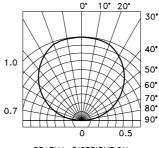
Super Bright Orange KPG-1005SEC-TT











SPATIAL DISTRIBUTION

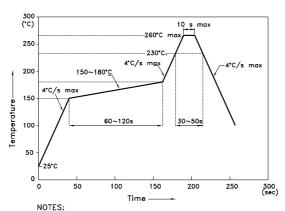
SPEC NO: DSAM9729 REV NO: V.5A DATE: MAY/18/2016 PAGE: 3 OF 5
APPROVED: Wynec CHECKED: Allen Liu DRAWN: L.T.Zhang ERP: 1203013779

# Kingbright

#### KPG-1005SEC-TT

Reflow soldering is recommended and the soldering profile is shown below. Other soldering methods are not recommended as they might cause damage to the product.

Reflow Soldering Profile For Lead-free SMT Process.



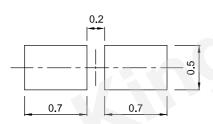
- NOTES:

  1.We recommend the reflow temperature 245°C(+/-5°C). The maximum soldering temperature should be limited to 260°C.

  2.Don't cause stress to the epoxy resin while it is exposed to high temperature.

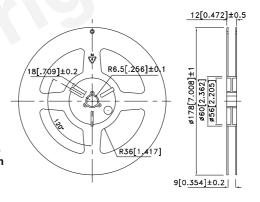
  3.Number of reflow process shall be 2 times or less.

#### **Recommended Soldering Pattern** (Units: mm; Tolerance: ± 0.1)

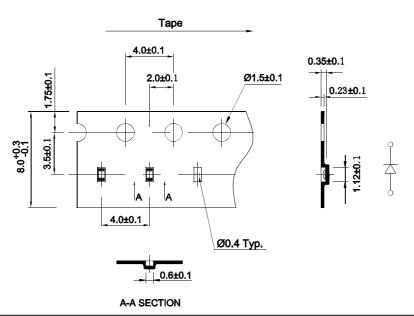


Mask open area ratio:80% Mask thickness:80~100um

#### **Reel Dimension**



#### **Tape Dimensions** (Units: mm)



SPEC NO: DSAM9729 **APPROVED: Wynec** 

**REV NO: V.5A CHECKED: Allen Liu**  **DATE: MAY/18/2016** DRAWN: L.T.Zhang

PAGE: 4 OF 5 ERP: 1203013779



### **PACKING & LABEL SPECIFICATIONS** KPG-1005SEC-TT USER DIRECTION OF FEED LABEL LABEL 4,000pcs / Ree 1 Reel / Baa OUTSIDE LABFI OUTSIDE LABEL Kingbright 60K / 55# BOX 120K / 56# BOX **Kingbright** P/NO: KPG-1005xxx QC QTY: 4000 pcs Q.C. S/N: XXXX CODE: XXX

#### Terms and conditions for the usage of this document

LOT NO:

1. The information included in this document reflects representative usage scenarios and is intended for technical reference only.

RoHS Compliant

- 2. The part number, type, and specifications mentioned in this document are subject to future change and improvement without notice. Before production usage customer should refer to the latest datasheet for the updated specifications.
- 3. When using the products referenced in this document, please make sure the product is being operated within the environmental and electrical limits specified in the datasheet. If customer usage exceeds the specified limits, Kingbright will not be responsible for any subsequent issues.
- 4. The information in this document applies to typical usage in consumer electronics applications. If customer's application has special reliability requirements or have life-threatening liabilities, such as automotive or medical usage, please consult with Kingbright representative for further assistance.
- 5. The contents and information of this document may not be reproduced or re-transmitted without permission by Kingbright.
- 6. All design applications should refer to Kingbright application notes available at <a href="http://www.kingbright.com/application">http://www.kingbright.com/application</a> notes

 SPEC NO: DSAM9729
 REV NO: V.5A
 DATE: MAY/18/2016
 PAGE: 5 OF 5

 APPROVED: Wynec
 CHECKED: Allen Liu
 DRAWN: L.T.Zhang
 ERP: 1203013779