

### KPA-2107SURCK

2.1 x 0.6 mm Right Angle Surface LED Lamp



### DESCRIPTIONS

- . The Hyper Red source color devices are made with AlGaInP on GaAs substrate Light Emitting Diode
- · Electrostatic discharge and power surge could damage the LEDs
- · It is recommended to use a wrist band or anti-electrostatic glove when handling the LEDs
- · All devices, equipments and machineries must be electrically grounded

#### **FEATURES**

- 2.1 x 1.0 x 0.6 mm right angle SMD LED, 0.6 mm thickness
- Low power consumption
- · Wide viewing angle
- Ideal for backlight and indicator
- Package: 2000 pcs / reel
- Moisture sensitivity level: 3
- Tinned pads for improved solderability
- RoHS compliant

#### **APPLICATIONS**

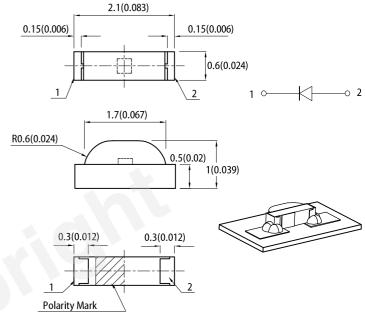
- Backlight
- Status indicator
- · Home and smart appliances
- · Wearable and portable devices
- Healthcare applications

#### ATTENTION

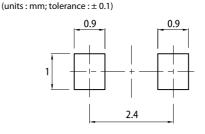
Observe precautions for handling electrostatic discharge sensitive devices







RECOMMENDED SOLDERING PATTERN



1. All dimensions are in millimeters (inches)

Tolerance is ±0.1(0.004") unless otherwise noted.
 The specifications, characteristics and technical data described in the datasheet are subject to

change without prior notice. 4. The device has a single mounting surface. The device must be mounted according to the specifications.

#### **SELECTION GUIDE**

| Part Number   | Emitting Color<br>(Material) | Lens Type   | lv (mcd) @ 20mA <sup>[2]</sup> |      | Viewing Angle <sup>[1]</sup> |  |
|---------------|------------------------------|-------------|--------------------------------|------|------------------------------|--|
|               |                              |             | Min.                           | Тур. | 201/2                        |  |
| KPA-2107SURCK | Hyper Red (AlGaInP)          | Water Clear | 120                            | 220  | 140°                         |  |
|               |                              |             | *40                            | *80  | 140                          |  |

Notes

4. 61/2 is the angle from optical centerline where the luminous intensity is 1/2 of the optical peak value.
 2. Luminous intensity / luminous flux: +/-15%.
 \* Luminous intensity value is traceable to CIE127-2007 standards.

#### 深圳市大靖科技有限公司 www.sz-dikj.com 专营:Kingbright(今台)全系列LED灯珠 Page 1/4 原装正品,国内库存,当天发货,技术支持 电话:0755-23611637/23611737 传真:0755-23611837

€ 2019 Kingbright. All Rights Reserved. Spec No: DSAO5091 / 1203014729 Rev No: V.5A Date: 03/25/2019

# **Kingbright**

#### ELECTRICAL / OPTICAL CHARACTERISTICS at T<sub>A</sub>=25°C

| Devenueden  | Symbol                         | Emitting Color | Value |      | 11    |
|---|--------------------------------|----------------|-------|------|-------|
| Parameter   |                                |                | Тур.  | Max. | Unit  |
| Wavelength at Peak Emission $I_F$ = 20mA  | $\lambda_{peak}$               | Hyper Red      | 645   | -    | nm    |
| Dominant Wavelength I <sub>F</sub> = 20mA   | $\lambda_{dom}$ <sup>[1]</sup> | Hyper Red      | 630   | -    | nm    |
| Spectral Bandwidth at 50% $\Phi$ REL MAX $I_{\text{F}}$ = 20mA                                  | Δλ                             | Hyper Red      | 28    | -    | nm    |
| Capacitance   | С                              | Hyper Red      | 35    | -    | pF    |
| Forward Voltage $I_F = 20 \text{mA}$  | V <sub>F</sub> <sup>[2]</sup>  | Hyper Red      | 1.95  | 2.5  | V     |
| Reverse Current ( $V_R = 5V$ )  | I <sub>R</sub>                 | Hyper Red      | -     | 10   | μΑ    |
| Temperature Coefficient of $\lambda_{\text{peak}}$ $I_F$ = 20mA, -10°C $\leq T \leq 85^\circ C$ | $TC_{\lambda peak}$            | Hyper Red      | 0.14  | -    | nm/°C |
| Temperature Coefficient of $\lambda_{dom}$ $I_F$ = 20mA, -10°C $\leq$ T $\leq$ 85°C             | $TC_{\lambda dom}$             | Hyper Red      | 0.05  | -    | nm/°C |
| Temperature Coefficient of V <sub>F</sub> $I_F$ = 20mA, -10°C $\leq$ T $\leq$ 85°C              | TCv                            | Hyper Red      | -1.9  | -    | mV/°C |

Notes:

1. The dominant wavelength (λd) above is the setup value of the sorting machine. (Tolerance λd : ±1nm.)
 2. Forward voltage: ±0.1V.
 3. Wavelength value is traceable to CIE127-2007 standards.
 4. Excess driving current and / or operating temperature higher than recommended conditions may result in severe light degradation or premature failure.

#### ABSOLUTE MAXIMUM RATINGS at T<sub>A</sub>=25°C

| Parameter                                    | Symbol                            | Value      | Unit |
|--|-----------------------------------|------------|------|
| Power Dissipation                            | P <sub>D</sub>                    | 75         | mW   |
| Reverse Voltage                              | V <sub>R</sub>                    | 5          | V    |
| Junction Temperature                         | Tj                                | 115        | °C   |
| Operating Temperature                        | T <sub>op</sub>                   | -40 to +85 | °C   |
| Storage Temperature                          | T <sub>stg</sub>                  | -40 to +85 | °C   |
| DC Forward Current                           | Ι <sub>F</sub>                    | 30         | mA   |
| Peak Forward Current                         | I <sub>FM</sub> <sup>[1]</sup>    | 185        | mA   |
| Electrostatic Discharge Threshold (HBM)      | -                                 | 3000       | V    |
| Thermal Resistance (Junction / Ambient)      | R <sub>th JA</sub> <sup>[2]</sup> | 410        | °C/W |
| Thermal Resistance (Junction / Solder point) | $R_{th}_{JS}^{[2]}$               | 270        | °C/W |

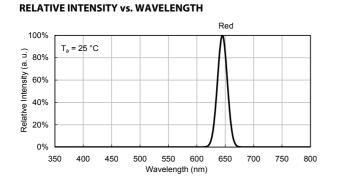
Notes.

1. 1/10 Duty Cycle, 0.1ms Pulse Width. 2. R<sub>th JA</sub>, R<sub>th JS</sub> Results from mounting on PC board FR4 (pad size ≥ 16 mm<sup>2</sup> per pad). 3. Relative humidity levels maintained between 40% and 60% in production area are recommended to avoid the build-up of static electricity – Ref JEDEC/JESD625-A and JEDEC/J-STD-033.

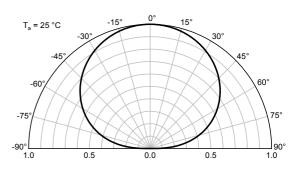
# **Kingbright**

## **KPA-2107SURCK**

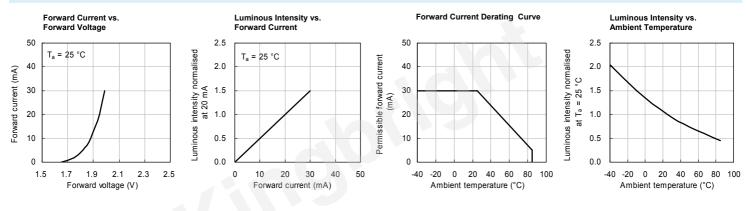
#### **TECHNICAL DATA**



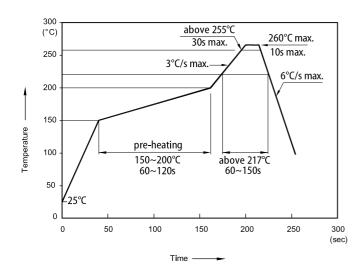
#### SPATIAL DISTRIBUTION



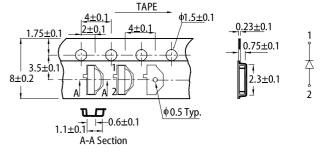
#### **HYPER RED**



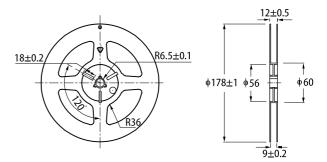
#### **REFLOW SOLDERING PROFILE for LEAD-FREE SMD PROCESS**



# TAPE SPECIFICATIONS (units : mm)



#### REEL DIMENSION (units : mm)



Notes:

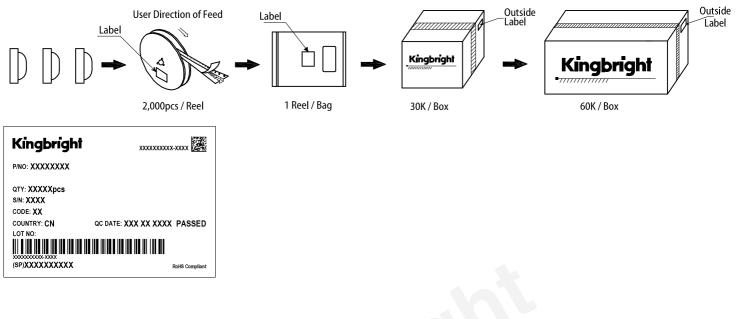
- Don't cause stress to the LEDs while it is exposed to high temperature.
   The maximum number of reflow soldering passes is 2 times.
   Reflow soldering is recommended. Other soldering methods are not recommended as they might

cause damage to the product

# **Kingbright**

## **KPA-2107SURCK**

#### **PACKING & LABEL SPECIFICATIONS**



- PRECAUTIONARY NOTES
  1. The information included in this document reflects representative usage scenarios and is intended for technical reference only.
- 2. The part number, type, and specifications mentioned in this document are subject to future change and improvement without notice. Before production usage customer should refer to the latest datasheet for the updated specifications. When using the products referenced in this document, please make sure the product is being operated within the environmental and electrical limits specified in the datasheet. If
- 3. customer usage exceeds the specified limits, Kingbright will not be responsible for any subsequent issues.
- The information in this document applies to typical usage in consumer electronics applications. If customer's application has special reliability requirements or have life-threatening liabilities, such as automotive or medical usage, please consult with Kingbright representative for further assistance. 4.
- The contents and information of this document may not be reproduced or re-transmitted without permission by Kingbright. 5.
- 6. All design applications should refer to Kingbright application notes available at https://www.Kingbright.com/ap cation notes